LASER CUTTING AND ENGRAVING SYSTEMS



Possible Applications And Materials



Electronics Engraving

Wood Engraving & Cutting

Marble & Stone Etching

Glass Etching

Corporate Giveaways

Acrylic & Wood Signage

Wedding Memorabilia

Nameplates & Desk sets

Appliqu és

Toys & Games

Wooden Models

Photo Albums

Holiday Decorations

Laser Cut Cards & Invitations

Custom Jewelry

Corporate & Sporting Awards

Acrylic Plaques

Photo Frames

One-of-a-Kind Gifts

Engraved Mirrors

Architectural Models

Custom Pet Tags

Inlaid Signage

3D Models

Engraved Denim Jeans

Photo Engraving

Barcode Engraving

Logo Engraving on Parts

Tool Identification

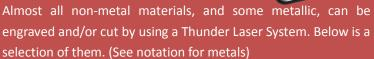
Medical Part Marking

Laptop & MP3 Player Customization

And many other possibilities!




Materials




	Engrave	Cut
Wood	√	√
Acrylic	√	√
Delrin	√	√
Cloth	√	√
Leather	√	√
Mat Board	√	√
Melamine	√	√
Paper	√	√
Mylar	√	√
Pressboard	√	√
Rubber	√	√
Wood Veneer	√	√
Fiberglass	√	√
Plastic	√	√
Cork	√	√
Corian	√	√
Twill	√	√
Anodized Aluminum	√	
Painted Metals	√	
Tile	√	
Glass	√	
Coated Metals	√	
Ceramics	√	
Marble	√	
Stainless Steel	*	
Brass	*	
Titanium	*	
Bare Metal	*	

^{*} If you need to mark on bare metal directly, please contact us for more information.

Features



Visible Red Dot Pointer Make the laser beam "visible".



Alarm Lamp
Show the work state and tell when
the job is done, more safe for you.



Servo System
1000mm/s speed for engraving photo, super smooth vector cutting quality.




Open flap protection Laser will stop working if you open the front cover.




Emergency stop
Turn off the machine immediately
when there is an accident.



Smart Board
Control the exhaust fan, air assist, and alarm lamp automaticly, energy saving.



Honey comb table
Allows the laser beam to pass through
the material you are cutting and
reduces underside reflections.



High quality rails Keep the engraving/cutting precise and very durable.



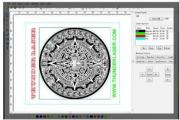
Auto focus
Help the user to set the focus
Easier. (based on motorized
table).




Motorized table
Control the table up/down from
LCD panel directly.



LCD panel
Set speed, power, and more directly from the LCD panel.



Color mapping
Change the working speeds and power by using color settings.



Mirror mount
Easily re-adjusting 3D mirror mounts.



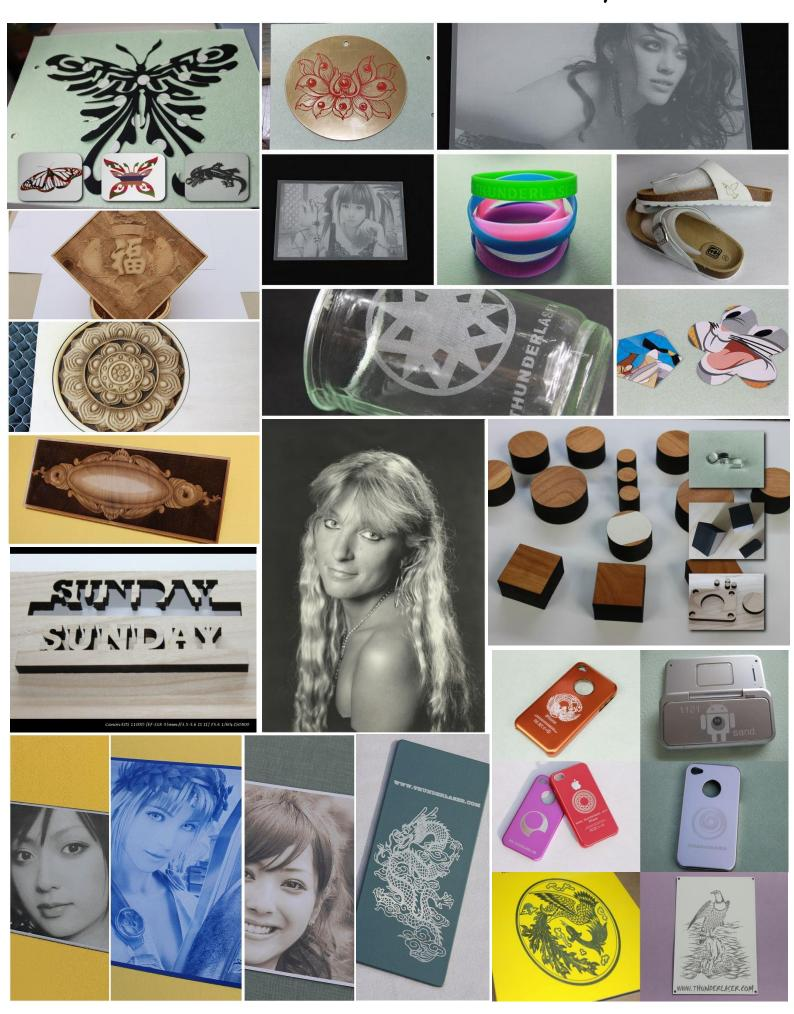
Water protection
Laser will stop working if the
water cooling system is not
working.



3D engraving
Engrave high quality 3D photos directly.

Samples

What can you create?



Technical Specifications

Optional

Items







HR Head

Rotary Axis

HR Head

Laser Tube Watta	age	100-130Watt		
Laser Type		Sealed Co2 Glass Laser Tube		
Cooling		Water Cooled		
Work Area		1300x900mm(51.2" x 35.4")		
Max Part Size (WxLxH)	Front door closed	1400x1030x270mm(55.1" x 40.6" x10.6")		
	Pass-through door	1400x∞x30mm(55.1"x ∞"x1.2")		
Table Size		1400x1030mm(55.1" x 40.6")		
Z Axis Height		230mm(9.1")		
Dimensions(WxDxH)		1850x1390x1105mm(72.8" x 54.7" x43.5")		
Motion Control System		High-Speed Servo Motors		
Maximum Speed		1000mm/S(39.4 IPS)		
Speed and Power Control		Computer or manually controlled speed and power from 0-100%. Vector color		
(engraving depth)		mapping sets speed and power settings using RGB color mapping.		
Operating Modes		Optimized raster, vector, and combined mode		
Resolution(DPI)		User controlled from 100 to 500DPI(standard laser head), up to 1000 DPI(HR head)		
Computer Interface		Ethernet and USB Connection		
Compatible Operating Systems		Windows XP/2000/Vista/7/8		
Buffer Memory		128MB Standard		
Display Panel		3" LCD panel showing current file, total working time, laser power, speed etc.		
Net Weight		310kgs(683lbs)		
Electrical Requirements		110 to 240 volts, 50 or 60 Hz, single phase		
Ventilation System		Integral exhaust fan. There is 1 output port, 5.7" (145 mm) in diameter in the rear of the case.		
Standard Features		Water Chiller CW-5000, Servo system, Alarm lamp, Smart board, Auto focus, Red dot pointer, Motorized table, Pass-through Door, Air Assist, Exhaust fan, Honeycomb Table, 2" (50.8 mm) Focus Lens, LCD Display,3D Engraving, Water protection, Emergency stop, Open cover protection,		
Optional Feat	ures			
High Resolution Head Increases the		Increases the resolution up to 1000DPI		
Rotary Axis		Used to engrave on round items		
Water Chiller		keep the laser power stable and prolong life time of the laser tube		











Thanks to Thunder laser systems lasering has become so easy



Tel:(86)769 82665376

Service Email:sales@thunderlaser.com
Tech Email:tech@thunderlaser.com
Website:www.thunderlaser.com